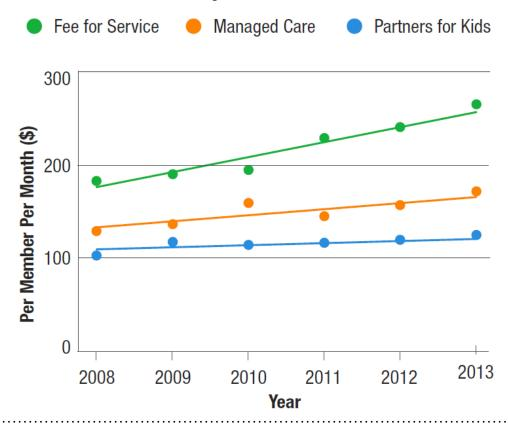
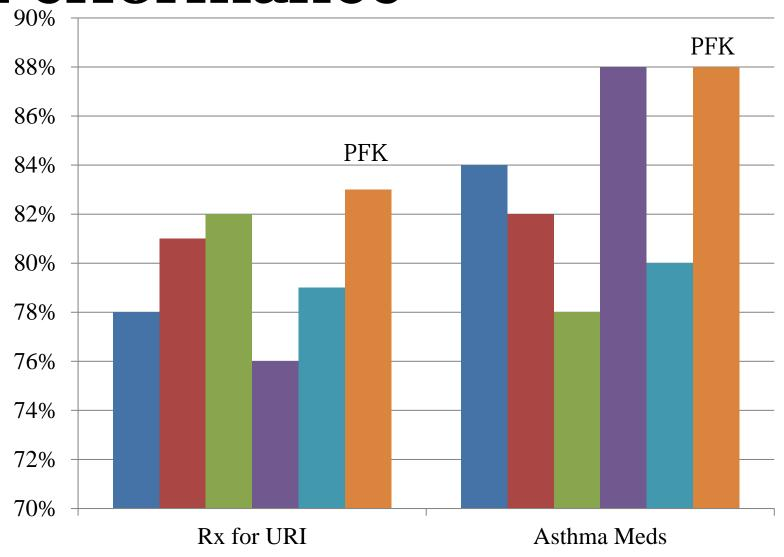
Cost Comparison

Cost Per Member Per Month: PFK Compared to Medicaid





Plan HEDIS Performance



Healthy Neighborhoods, Healthy Families (HNHF)















HEALTH & WELLNESS



Affordable Housing--Investment (2008-14)

NCH Contribution

United Way

NSP

Franklin County Land Bank

Homes Sales

Donations:

Total Investment

\$4,613,000.00

\$1,337,056.00

\$4,445,604.00

\$40,000.00

\$3,289,228.00

\$22,050.00

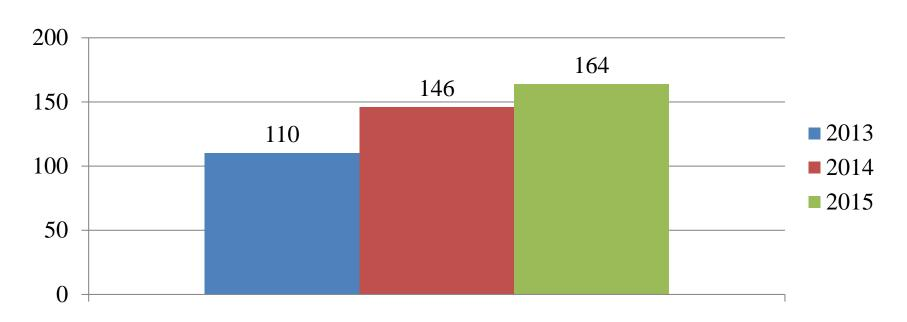
\$13,746,938.00





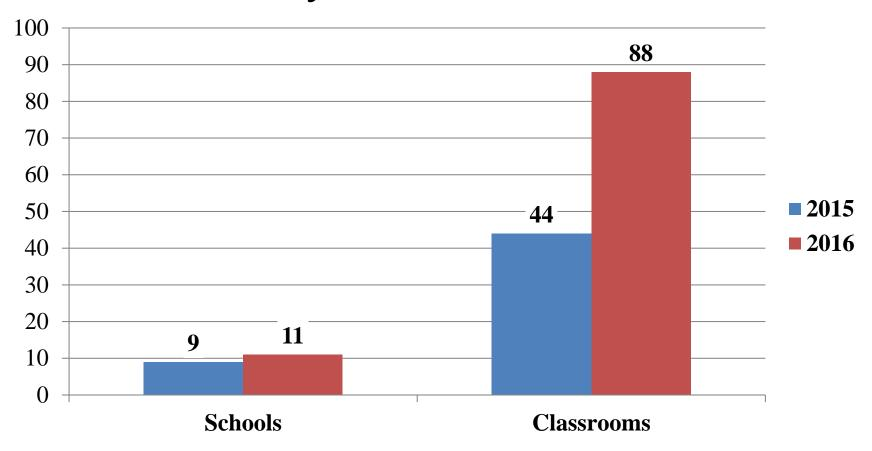
Community Workforce

Number of HNHF Residents Hired since Program Inception



Total Residents Hired from 43205, 43206 and 43207

PAX Good Behavior Game in Columbus City Schools



.....



Risk-based Pediatrics

FFS	Risk
PCMH	PCMNeighborhood
Anticipatory Guidance Visit	Group Well Care, Online Care
Physician Care	Team Care
Physician Focused Practice	Retail/Consumer Focused Care
Child Wellness	Social Determinants of Health

.....



Next Challenges

- Pediatric Vital Signs and outcomes of risk
- Wrong pocket, horizontal integration
- Data integration across sectors
- PEDIATRIC EXCEPTIONALISM IN POLICY





Pediatric Population Health and Value-Based Care Veronica Gunn, MD, MPH, FAAP



Disclosure



- I have no conflicts of interest
- I will not be discussing the off-label use of pharmaceuticals

Objectives



- Illustrate approaches to managing pediatric health in context of valuebased payments
 - Addressing "whole" health

 Highlight challenges of managing pediatric populations

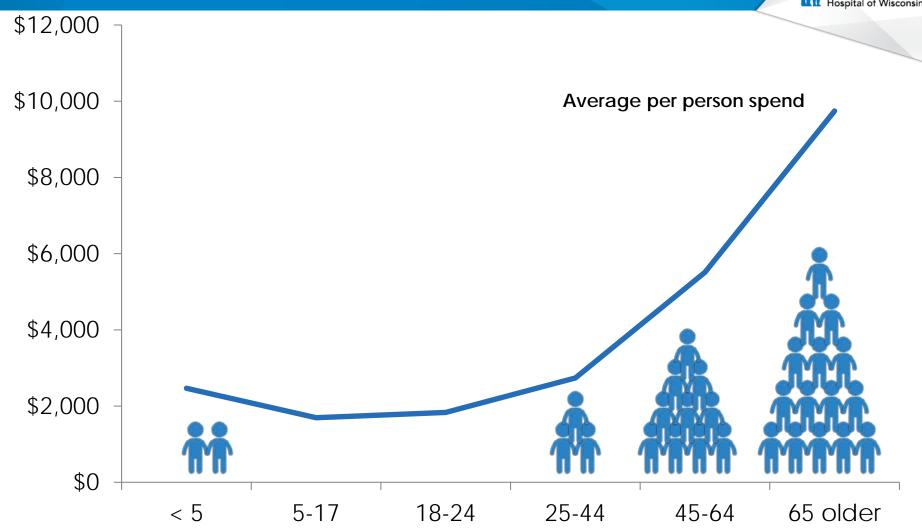
Factors that define a child's health.

Staying healthy is mostly about what happens outside the doctor's office.



Kids are Different





SOURCES: Ward et. al. *Prev Chronic Dis* 2014; Brimm et. al. *Pediatrics* 2008; Kaiser Family Foundation, MEPS, 2009.

